


ZMD21013

MUSic Low-Power Multi-Channel Sensor Interface Circuits



Brief Description

The ZMD21013 is optimized for low-voltage and low-power multiple resistive bridge sensor applications, such as battery-operated consumer or industrial products. The ZMD21013 provides programmable amplification and analog-to-digital conversion (ADC) of the sensor signal input with an optional temperature measurement output. This standard product is applicable to almost any one, two, or three dimensional detection devices.

The IC's analog sampling architecture enables a significant reduction of average power consumption via switched measurements. The applied sensor will only be switched on during the sampling time, which leads to typical average power consumption of 25 to $30\,\mu\text{W}$. This makes the ZMD21013 the interface device of choice for low-power sensor-based applications.

By default, the sensor bridges operate in a voltage driven mode. ADC resolution, sample rate, input range, sensitivity, and measurement mode are programmable. In addition, the IC supports an auto-zero mode, which allows monitoring temperature, long-term stability drifts and offsets for compensation and correction purposes.

The ZMD21013 includes an on-chip clock generator and an 16x8 bit EEPROM to store non-volatile configuration data. An SPI-standard digital interface allows flexible adaptability to the respective external digital system components (e.g. microcontrollers).

Applications and Examples

- Acceleration measurement
- Compass functions
- Density measurement (differential pressure analysis)
- Altimeter and barometer (watches, mobile devices)
- Flow and velocity measurement
- Pressure measurement (fluids, gases)
- Temperature measurement

Benefits

- Extremely long battery life due to <100 nA idle current and 25 to 30 μW average power consumption in operation
- Space optimized design with three bridge inputs, high-gain amplification, and parameter handling – all in one IC
- High input amplification allows use of wide range of highly sensitive resistive sensor elements

Features

- Programmable analog-to-digital conversion of amplified resistive sensor input signals
- Low-power (average 25µW), high-sensitivity, multi-channel sensor interface IC
- 3-channel sensor-bridge input multiplexer
- Completely ratiometric systems
- Inherent temperature measurement mode
- Low-noise SC amplifier with offset compensation and adaptive operational amplifier biasing
- Industrial and consumer temperature range (-25°C to +85°C)
- Internal auto-zero mode
- Voltage-driven (switched or static) bridge mode
- On-chip EEPROM and RC oscillator

Interfaces

- Analog signal in: 3 channels, optimized for sensor bridge inputs
- Digital signal out: flexible, full duplex, high-throughput 3-wire SPI
- Optional external clock 28 kHz to 36 kHz

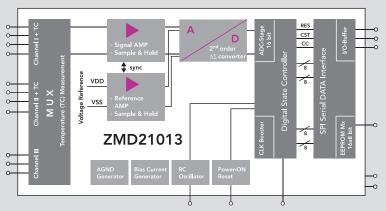
Physical Characteristics

Standby (idle) current: <100nA @ 85°C

Power consumption: 4.5 μW to 22.5 μW @ 3V



Block Diagram

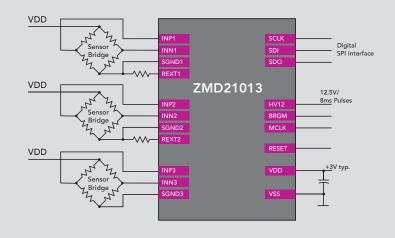


Ordering Information

Ordering Code	Description	Package
ZMD21013 ACG1-T	Low-power multi-channel sensor signal interface circuit for portable customer devices (0°C to +70°C)	TSSOP20 (in tube)
ZMD21013 AIG1-T	Low-power multi-channel sensor signal interface circuit for industrial applications (-25°C to +85°C)	TSSOP20 (in tube)
ZMD21013 AG1-ES		

Application Circuit (Example)

- Three sensor bridges connected to the ZMD21013
- The upper bridges are connected via a series resistor to VSS to measure the temperature-dependent voltage across the bridge resistance (optional)
- Internal MUX selects the respective input channel and the sensor signal is amplified and digitized



ZMD21013 Design Tools

Ordering Code	Description	Content
ZMD21013KIT	Evaluation and development board for the ZMD21013 multi-channel sensor signal interface circuit	Demonstration board (with USB interface), software and ZMD21013 sample

For further information

ZMD AG Grenzstrasse 28 01109 Dresden Germany

Tel +49.351.8822-306 Fax +49.351.8822-337 sales@zmd.de

ZMD America, Inc.

201 Old Country Road, # 204 Melville, NY 11747

USA

Tel +1.631.549.2666 Fax +1.631.549.2882

sales@zmda.com

Sales Offices

ZMD AG

Tel +49.351.8822-366

ZMD Stuttgart Office

Tel +49.711.674 517-0

ZMD Northern Europe

Tel +44.1670.840.563

ZMD Southern Europe

Tel +33.685.172.640

ZMD America, Inc.

Tel +1.631.549.2666

ZMD Japan

Tel +81.3.6805.0669

ZMD Far East

Tel +886.3.563.1388

www.zmd.biz

sales@zmd.de

©ZMD AG 2008 · Rev. 1.1

All rights reserved. The material contained herein may not be reproduced, adapted, merged, translated, stored, or used without the prior written consent of the copyright owner. The information furnished in this publication is preliminary and subject to changes without notice.

This information applies to a product under development. Its characteristics and specifications are subject to change without notice. ZMD assumes no obligation regarding future manufacture unless otherwise agreed in writing. The information furnished hereby is believed to be correct and accurate. However, ZMD shall not be liable to any customer, licensee or any other third party for any damages in connection with or arising out of the furnishing, performance or use of this technical data. No obligation or liability to any customer, licensee or any other third party shall result from ZMD's rendering of technical or other services.